



MAFL-007898-CD0AC0 V1P

CATV Diplex Filter 50 - 870 / 975 - 1525 / 2000 - 3000MHz

Features

- 75 Ohm
- SMT unit
- RoHS* Compliant

Description

M/A-COM's MAFL-007898-CD0AC0 is a surface mount diplex filter unit designed for MoCA applications.

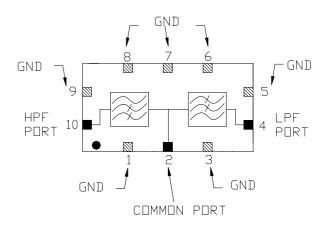


Absolute Maximum Ratings 1,2

Parameter	Absolute Maximum		
RF Power	250mW		
DC Current	30mA		
Operating Temperature	-40°C to +85°C		
Storage Temperature	-40°C to +85°C		

- Exceeding any one or combination of these limits may cause permanent damage to this device.
- M/A-COM does not recommend sustained operation near these survivability limits.

Functional Schematic



Pin Configuration

Function	Pin Number	
Common Port	2	
Low Pass Port	4	
High Pass Port	10	
Ground	1, 3, 5 - 9	
Not connected	-	

^{*} Restrictions on Hazardous Substances, European Union Directive 2002/95/EC.

[•] **Europe** Tel: 44.1908.574.200 / Fax: 44.1908.574.300

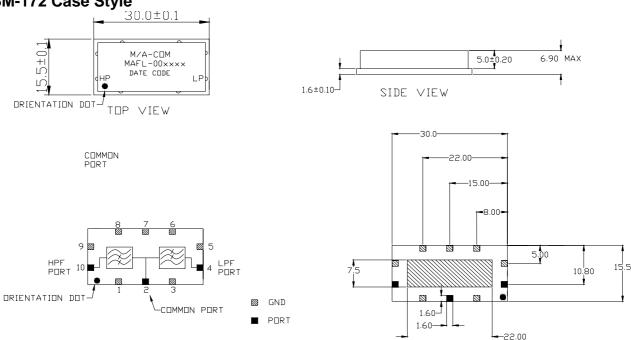
[•] Asia/Pacific Tel: 81.44.844.8296 / Fax: 81.44.844.8298





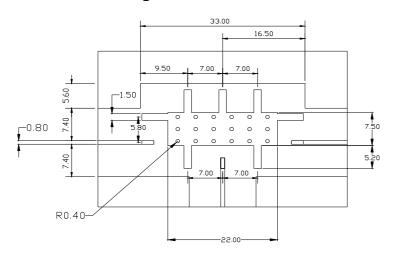
CATV Diplex Filter 50 - 870 / 975 - 1525 / 2000 - 3000MHz MAFL-007898-CD0AC0 V₁P

SM-172 Case Style



Dimensions in mm. Tolerance: $.x \pm 0.1$, $.xx \pm 0.05$

Recommended PCB Configuration



NOTE: SUBSTRATE IS 1.6MM THICK FR4 WITH GND PATTERN UNDER UNIT ON TOP LAYER CONNECTED TO FULL GND PLANE ON BOTTOM LAYER

Dimensions in mm. Tolerance: $.x \pm 0.1$, $.xx \pm 0.05$

- North America Tel: 800.366.2266 / Fax: 978.366.2266
- **Europe** Tel: 44.1908.574.200 / Fax: 44.1908.574.300
- Asia/Pacific Tel: 81.44.844.8296 / Fax: 81.44.844.8298





CATV Diplex Filter 50 - 870 / 975 - 1525 / 2000 - 3000MHz

MAFL-007898-CD0AC0 V1P

Electrical Specifications: $T_A = 25$ °C, $Z_0 = 75\Omega^{-1}$

Parameter	Test Conditions	Units	Min	Тур	Max
Frequency Range	50 - 870 / 975 - 1525 / 2000 - 3000	MHz			
Common to Low Insertion Loss	50 - 750MHz 750 - 870MHz	dB dB		0.9 1.8	1.5 2.5
Stopband Rejection	975 - 1025MHz 1025 - 1350MHz 1350 - 1525MHz	dB dB dB	35 40 37	42 45 42	- - -
	1790 - 2100MHz	dB	20	30	-
Common to High Insertion Loss Stopband Rejection	975 - 1525MHz 50 - 750MHz 750 - 870MHz 2000 - 3000MHz	dB dB dB	- 40 34 15	1.2 45 40 20	2.5 - -
Low to High Isolation	50 - 750MHz 750 - 870MHz 975 - 1025MHz 1025 - 1350MHz 1350 - 1525MHz	dB dB dB dB dB	40 34 35 40 37	45 40 42 45 30	-
Common Port Return Loss	50 - 870MHz	dB	10	15	-
	975 - 1525MHz	dB	10	14	-

³

[•] Europe Tel: 44.1908.574.200 / Fax: 44.1908.574.300

Asia/Pacific Tel: 81.44.844.8296 / Fax: 81.44.844.8298

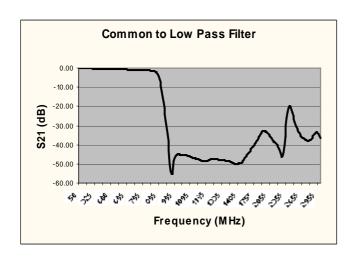


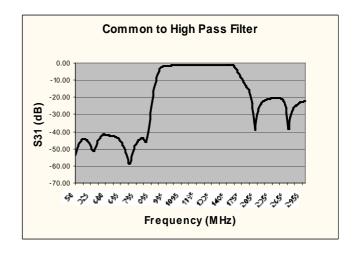


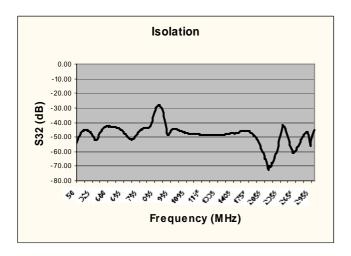
MAFL-007898-CD0AC0 V1P

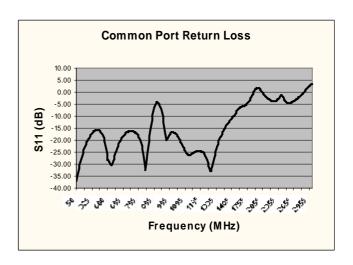
CATV Diplex Filter 50 - 870 / 975 - 1525 / 2000 - 3000MHz

Typical Performance Curves









M/A-COM Inc. and its affiliates reserve the right to make changes to the product(s) or information contained herein without notice. M/A-COM makes no warranty, representation or guarantee regarding the suitability of its products for any particular purpose, nor does M/A-COM assume any liability whatsoever arising out of the use or application of any product(s) or information.

North America Tel: 800.366.2266 / Fax: 978.366.2266

[•] Europe Tel: 44.1908.574.200 / Fax: 44.1908.574.300

Asia/Pacific Tel: 81.44.844.8296 / Fax: 81.44.844.8298